

Teakwood and Red Stone Decorative Garden Lamp Post

Read More

SKU: 01716

Price: Call for price

Stock: instock

Categories: Garden Lamp Posts, Garden Sculptures,

Statues & Sculptures

Tags: Garden Stone Lamp Posts, Outdoor Stone Lamp Posts, Stone Lamp Posts for Export, Stone Lamp Posts for Home, Stone Lamp Posts for Hotel, Stone Lamp Posts for Landscape Design, Stone Lamp Posts

Manufacturer, Stone Lamp Shades, Stone Lamps for Home Decor, Stone Lawn Lamp Posts, Stone Parking Lamp Posts, Street Stone Lamp Posts

Product Description

A beautiful way to distribute illumination & smooth refinement through the decorative garden stone lamp post that establishes a creative spirit through its intricate sculptural form.

Material: Teakwood stone statue

Dimension(HWL): 42 inch

Height: 3.5 ft

Features:


- A high-class lighting fixture made from Sandstone for the garden lamp post.
- The housing stands over a pedestal, on the base of the Hexa petal, surrounded by small holes to disperse light.
- Going to the upper part of the structure, a bud is made on the lamppost at the Sikhara.

Embrace the outdoor look with the artistic lamp post:

- Preparing for garden parties idea or a get-together? Then why not take a chance to show off the artistically appealing lamp post?
- In a zen garden, lawn, or park, the design would look beautiful if tucked among white gravel that will certainly capture anyone's attention.
- The front garden illumination is so important as it not only illuminates the walkways but also gives light to the nearby curated shrub and hedges.
- You can line up some lamp posts to enhance the look of stone paving or in the landscaping.
- Place it at the entrance of any home/office/restaurant etc.

Cleaning method for outdoor stone sculptures:

- The outdoor lamp post should be cleaned whenever needed or twice a year.
- Start the cleaning process by disconnecting the power supply before starting to clean your lamp post.
- Detach the bulb from the light fixture using a rag or gloves. Segregate the other parts of the lamppost.
- Tap the light fixture housings, to prevent it from running water to the socket area.
- Using a bucket of water douse the detached parts of the lamp then rinse it with a brush or sponge to detach the dust, debris, moss, and algae from the surface of the decorative garden lamp post.
- Wipe off the bulb with a damp cloth and wait until all detached parts become dry.
- Now put the bulb back and all other parts to their previous form and replug to enjoy illumination.



Small 1 ft Sandstone Garden Lamppost for Lighting and Landscaping

Read More

SKU: 01715

Price: Call for price


Stock: instock

Categories: Garden Lamp Posts, Garden Sculptures,

Statues & Sculptures

Tags: Garden Stone Lamp Posts, Outdoor Stone Lamp Posts, Stone Lamp Posts for Export, Stone Lamp Posts for Home, Stone Lamp Posts for Hotel, Stone Lamp Posts for Landscape Design, Stone Lamp Posts Manufacturer, Stone Lamp Shades, Stone Lamps for Home Decor, Stone Lawn Lamp Posts, Stone Parking Lamp Posts, Street Stone Lamp Posts

Product Description



Sandstone : Outdoor Lar and Garden

Read More

SKU: 01714

Price: Call for pri

Stock: instock

Categories: Garde Statues & Sculpture

Tags: Garden Ston Posts, Stone Lamp for Home, Stone La Posts for Landscape Design, Stone Lamp Posts

Manufacturer, Stone Lamp Shades, Stone Lamps for

Home Decor, Stone Lawn Lamp Posts, Stone Parking

Lamp Posts, Street Stone Lamp Posts

Product Description

The outdoor lamp post can steal anyone's heart at first sight. It is a fabulous decorative addition to your garden architecture. The Sandstone Jali big outdoor lamp post would add a traditional win to your street and garden decor.

Material: Odisha Sandstone

Dimension(HWL): 60 x 15 x 15 inch

Height: 5 ft (approx.)

Explanation of the stone sculptures:

- It is a classy lamp post made from Odisha Sandstone for outdoor illumination.
- The pedestal stands over a petal base, having another base on which the light fixture housing is placed, letting the light flow from the holes of the lamp.
- Going to the upper part of the structure, the Sikhara is designed at the top of the stone sculptures.

Create a charming fairy tale area with our lamp post:

- The pretty lamp post is a great addition to your garden, mansion, palace, and villa.
- Blow your garden with its true beauty.
- This lamppost not only provides enough illumination to your curb appeal but also decorates your entrance more attractive.
- Such a great decorative item for your garden, landscape, and lawn suitable for almost all architectural styles.
- You can use it for your swimming pool or front lawn, which turns several eyeballs in appreciation.
- The timeless and charming lamp post will illuminate your deck, entrance, or footpath/walkway/pathway of lawn park and garden.

Cleaning of the outdoor stone sculptures:

• Clean it whenever you find the lamppost fixture's quality starts degrading or twice a year.

- Start the cleaning by turning off power supplies. Now remove the light bulb using a glove or a rag.
- Set all parts aside, now rinse the loosened parts and fixed parts with soapy water, once all the parts are cleaned wipe them off by dripping the sponge in clean water.
- Wipe the bulb with a dry cloth, when all are dry (loosen/fixed parts), reassemble your lighting fixture.
- Now you are done with the cleaning. Enjoy the charming fixture under the stars.



Sandstone Small Garden Lamppost 1 ft for Garden Lighting

Read More

SKU: 01713

Price: Call for price

Stock: instock

Categories: Garden Lamp Posts, Garden Sculptures,

Statues & Sculptures

Tags: Garden Stone Lamp Posts, Outdoor Stone Lamp Posts, Stone Lamp Posts for Export, Stone Lamp Posts for Home, Stone Lamp Posts for Hotel, Stone Lamp Posts for Landscape Design, Stone Lamp Posts

Manufacturer, Stone Lamp Shades, Stone Lamps for Home Decor, Stone Lawn Lamp Posts, Stone Parking Lamp Posts, Street Stone Lamp Posts

Product Description

An affordable lighting option for your entire garden provides gentle illumination. The small lamppost lightens the garden for a lighting experience well suited to an intimate atmosphere.

Material: Odisha Sandstone

Dimension(HWL): 12 x 8 x 8 inch

Height: 1 ft

Elucidation of the stone sculptures:

- A classy sculpture of lamp post made from Odisha Sandstone for garden lighting.
- The plinth stands over a three-tier pedestal, having another base on which the light fixture housing is placed, letting the light flow from the lamp.
- Going to the upper part of the structure, the Sikhara in the lamppost is made at the top.

Lighting ideas for the small garden lamp post:

- Incorporated in landscape lighting, provide illumination to both walkway and nearby hedges.
- Light up the driveway area for a unique look.
- Create something alluring by combining two light posts in the entryway, perfect for the home.
- Mae it a house number identifier as light it by the curb.
- accentuate the curated shrub and hedges by prominently placing them on a lining way.
- Give your garden premises a glittery lighting effect, by simply concealing them using the natural forage and shrubbery of the garden.
- Illuminate your patio, or deck with the mystic aura.
- The lamps can be used to line garden paths, light-up bases of trees, and adorn garden seating areas, your place will look magical.

How to clean outdoor stone sculptures:

- The outdoor lamp post should be cleaned whenever needed or cleaned once a month.
- Unplug the power supply before starting to clean your lighting fixture.
- Take out the bulb from the light fixture with the help of a rag or wear gloves. Now set apart other parts of the lamppost.
- Tap on the light fixture housings, to prevent water from entering the outer housing.
- Using a bucket of water or a hose pipe drench the separate parts of the lamp and scrub it with a brush or sponge to eliminate the dust, debris, and moss.
- Once all the parts get cleaned, wipe the bulb with a damp cloth and wait until all parts become air dry.
- Now put the bulb back and all other parts to their previous form and enjoy the illumination.



Teakwood Stone Star Jali Lamppost for Outdoor Garden Lighting Decoration

Read More

SKU: 01712

Price: Call for price

Stock: instock

Categories: Garden Lamp Posts, Garden Sculptures,

Statues & Sculptures

Tags: Garden Stone Lamp Posts, Outdoor Stone Lamp Posts, Stone Lamp Posts for Export, Stone Lamp Posts for Home, Stone Lamp Posts for Hotel, Stone Lamp Posts for Landscape Design, Stone Lamp Posts Manufacturer, Stone Lamp Shades, Stone Lamps for Home Decor, Stone Lawn Lamp Posts, Stone Parking Lamp Posts, Street Stone Lamp Posts

Product Description

This teakwood stone Jali star lamppost is a vintage shaped creatively sculptural way to add accent lighting to the outdoor garden lighting.

Material: Teak wood stone statue **Dimension(HWL):** 48 x 12 x 12 inch

Height: 4 ft

Description of the stone sculptures:

- A classy lamp post made from teakwood stone for illumination of the outdoor ambiance.
- The pedestal stands over a petal base hexagon shape, having another base on which the light fixture housing is placed on the top, letting the light flow from the starry holes of the lamp.
- Going to the upper part of the structure, a beautiful Sikhara is designed at the top of the stone sculptures.

Enhance your house's security, beauty, and value with the lamppost:

- A Lamppost not only provides safety and security but also adds an aesthetic appeal to the outdoor space.
- Install this lamp post in your front yard, garden, or pathway renders an ideal opportunity to add some aesthetics to your landscape.
- Add some glamourous decorations near the pool with our lightning decoration.
- Lamppost having a house number or pathway guide attracts the attention of the passerby.
- Incorporating it at the entrance will be a lovely way to welcome both you and your guest to your home, restaurant, hotel, resort, etc.
- Make it reflect on the water by planting it near a fountain or swimming pool.

Cleaning of the outdoor stone sculptures:

- Lamppost adds visual impact undoubtedly to any space, as our eyes go immediately to the spot of brightness.
- So, at some points, you need to give it a good cleaning.
- Unplug the supply, and take out the light bulb using a glove or a rag. Remove the detachable piece from the shade.
- Clean away surface dust and dirt with a vacuum cleaner's upholstery attachment, with a sponge, or a dry microfiber cloth.
- Use a clean cotton cloth, microfiber cloth, or a non-abrasive sponge to gently clean the bulb.
- Noe put the bulb and lamp back plug, to enjoy illumination.



Big Garden Rajasthan Red Stone Lamp Post

Read More

SKU: 01671

Price: Call for price

Stock: instock

Categories: Garden Lamp Posts, Garden Sculptures,

Statues & Sculptures

Posts, Stone Lamp Posts for Export, Stone Lamp Posts for Home, Stone Lamp Posts for Hotel, Stone Lamp Posts for Landscape Design, Stone Lamp Posts

Manufacturer, Stone Laws Laws Desta, Stone Desking

Manufacturer, Stone Lawn Lamp Posts, Stone Parking

Lamp Posts, Street Stone Lamp Posts

Product Description



Teakwood 9 Home and 0 2pcs)

Read More

SKU: 01586

Price: ₹67,200.00

Stock: onbackorde

Categories: Garde Hindu Statues, Othe

Sculptures

Tags: Garden Ston Posts, Stone Lamp for Home, Stone La Posts for Landscape Manufacturer, Ston Home Decor, Stone Lawn Lamp Posts, Stone Parking Lamp Posts, Street Stone Lamp Posts

Product Description



Teakwood Stone Lamp Post for Park and Garden Lighting

Read More

SKU: 01585

Price: ₹44,800.00 inc. GST

Stock: onbackorder

Categories: Garden Lamp Posts, Garden Sculptures, Hindu Statues, Other God/Godess Statues, Statues &

Sculptures

Tags: Garden Stone Lamp Posts, Outdoor Stone Lamp Posts, Stone Lamp Posts for Export, Stone Lamp Posts for Home, Stone Lamp Posts for Hotel, Stone Lamp Posts for Landscape Design, Stone Lamp Posts Manufacturer, Stone Lamp Shades, Stone Lamps for Home Decor, Stone Lawn Lamp Posts, Stone Parking Lamp Posts, Street Stone Lamp Posts

Product Description

Elegance & functionality meet in this creative Teak wood stone lamppost. A nature-inspired look to complement park and garden lighting measures 48 inches (4 ft) that spark light from every angle. Material: Teakwood stone Dimension(HWL): $48 \times 12 \times 12$ inch Height: 4 ft Treatise the garden landscaping illumination post:

- A beautiful teakwood stone lookalike Sandstone lamppost is set forth here.
- The smoothly curated lamp structure is standing over a plinth. The pedestal has a light fixture house on top of it.
- The light fixture house is a beautifully carved lamp post where you can insert your light bulb, to disperse the light from many hollows.

How do incorporate indefensible items like lamp posts:

- This lamp post can steal one's heart at first glance. A lush green lawn lined with vibrant flowers and vines installing your lamp post elevates the beauty of the exterior.
- For a simple lighting effect, you can conceal them with shrubbery it will illuminate our garden with a mystical aura.
- The lamp can be used to light garden paths, and adorn the garden seating areas (built-in).
- How about an illuminated fountain, brighten up your garden by installing the lamp post at the pathway of the pool, fountain, and pond where light reflects off of the water.
- Make your house always safe and lights up by installing a lamp post along the pathway, leading up to the house entrance.
- Give the old world charm to the garden, landscaping, and lawn to be easily visible in the dark.
- Install them along the driveway edge to provide illumination which not only helps you to park but also illuminates nearby hedges too.
- Using the light post at the entryway of any entrance on each side then there will be something alluring. As all front garden / park / home needs lighting after night falls.
- Plenty of climbing foliage over the lamp post creates a subtle glow and a soothing dose of green.
- You will be mesmerized by using it in the canopy, pergola, and deck after the sunset.

How to clean a lamppost:

- It is not as hard as it looks, as long as you follow these quick and easy steps.
- Before getting started, it's a good idea to turn off the circuit breaker of the lamp and let the bulb cool down before you start cleaning.
- Disassemble the lamp apart, to give each piece a good cleaning.
- Now with a feather brush or cleaning stick to dust off the cobwebs, and lose dust, don't also forget to wipe the bulb. (It is safe to wear a glove on your hands before cleaning and fixing)
- Scheduling your lamp post-cleaning whenever you think the garden landscaping lighting post needs cleaning.



Yellow Teakwood Stone Outdoor Garden Lamp Post

Read More

SKU: 01584

Price: ₹36,960.00 inc. GST

Stock: onbackorder

Categories: Garden Lamp Posts, Statues & Sculptures

, Garden Sculptures

Tags: Garden Stone Lamp Posts, Outdoor Stone Lamp Posts, Stone Lamp Posts for Export, Stone Lamp Posts for Home, Stone Lamp Posts for Hotel, Stone Lamp Posts for Landscape Design, Stone Lamp Posts

Manufacturer, Stone Lamp Shades, Stone Lamps for Home Decor, Stone Lawn Lamp Posts, Stone Parking Lamp Posts, Street Stone Lamp Posts

Product Description

The gorgeous lamppost for gentle illumination finishes in such a way to suit your decor. The yellow teakwood stone outdoor garden lamp post illuminates the exact brightness and color temperature you prefer. Material: Teakwood stone statue Dimension(HWL): $42 \times 10 \times 10$ inch Height: 3.5 ft A disquisition of the decorative stone:

- The structure above is an outdoor lamppost.
- A wide base on the bottom, where a plinth is placed atop which a light fixture house is made.
- The light fixture house is the place where you can insert your light bulb, with several sectional narrow holes made to spread the lighting.


Light post ideas:

- The front garden should be illuminated when night falls, especially around the front door.
- Using it near any pool or pond where the soft light reflects off water, always looks magical.
- Highlight built-in benches and other features of your patio for a warming, cozy glow with this light post.

- Add to the Alfresco for an enchanting vibe and boost the feeling of romance perfect for intimate evening gatherings.
- Incorporating it into the driveway not only adds exterior illumination but also landscape lighting nearby.
- Putting them into driveway edges helps you to park and at the same time illuminates nearby hedges too.

Care & maintenance of the decorative stone:

- Any item that is kept or being used outside, requires regular care and maintenance.
 Keeping it cleaned once a month will remain reliable for years to come.
- To clean the statue first turn off the switchboard then, unassembled the detachable parts of the lamp post.
- Nest step to follow by detaching the light bulb using a glove or rag for safety.
- Now using a damp cloth wipe down all the detachable parts one by one.
- Use a vacuum or a cotton broom to dust the lighting fixture house where the chances of spider waves and debris are gathered.
- Once you are done with all the cleaning, now reassemble all the parts and fix the bulb in its previous position, and enjoy the illumination.



Bansi Pahai Garden Lam

Read More

SKU: 01582

Price: ₹22,400.00 19,040.00Current p

Stock: onbackorde

Categories: Garde Hindu Statues, Otho Sculptures

Tags: Garden Ston Posts, Stone Lamp for Home, Stone La Posts for Landscape Manufacturer, Ston Home Decor, Stone

Lamp Posts, Street Stone Lamp Posts

Product Description

A simplistic feature perfect for outdoor beautification makes it hard to ignore. Make the evening more dramatic in the moonlight with the garden lamppost of CRAFTS ODISHA whether at the front entrance or the alfresco. Material: Pink Sandstone Dimension(HWL): $30 \times 9 \times 9$ inch Height: 2.5 ft Exposition of the lighting fixtures:

- Some beautiful and eye-catching lamppost has been described below, which is made from Bansi Paharapur pink Sandstone.
- With non-identical design and carving from each other with smooth finishing and easily removable for convenient fitting and cleaning.
- These lampposts are winning hearts for their retro and classic sustainable feature giving though completion to the modern & contemporary style.

Follow a few of our electric cozy glow tips:

- Gardens, parks, and landscaping are the easiest way to add ambiance after dark. Plant the lamppost lands you a beautiful evening glow.
- Ramp up the ambiance of the deck and patio with lots of comfy sitting arrangements.
- All from and entrance need illumination when night falls, you can go for two on each side.
- Imagine the reflection of light in the water, looks amazing. If your garden has a pool or pond with a water feature side of the water, create an otherworldly view.
- The parabola, gazebo of the garden, parks where sitting is sheltered will be a fantastic way to install the gorgeous lamp.
- Surrounding it with some colorful flowers beneath the base would amplify and make it a centerpiece, you can line it up in the pathways of the garden, landscape, or park.
- Create your style by tucking it amongst the gravel and foliage plants will certainly capture everyone's attention.
- Turn the driveway into a spectacular statement by incorporating lampposts alongside the footpath.
- Be creative in alfresco, in the restaurant, rooftop dining took the decor to a higher level.
- Create a twinkle border in the hedges and bushes to enhance the dense look of their curated cutting.

Know how to clean a lamppost properly:

• It is essential to clean your garden landscaping statue, so the original sculpture won't lose its beauty.

- A basic things are kept in mind before cleaning any light fixture never forget to turn off the breaker.
- Now set all parts of the lamp post aside, as it's easily detachable. Also, remove the light bulb using a hand glove or a rag.
- Now with a bucket of water or with a hose pipe wet all the loose pieces, avoid getting water into the electrical socket for you can safeguard it with a stamping tap to polythene.
- With a bristle brush or a sponge rinse the loosened pieces thoroughly, until the grime, debris, or any algae detach completely.
- Wipe the light bulb with a damp rag, and give another shower to the other parts for final cleaning.
- Now wait until all parts get dry, reassemble your lighting fixture and complete your garden landscaping lighting maintenance.
- Keep it a routine cleaning twice or thrice a month and enjoy the illumination.





Pink Red Stone Lamp Post for Garden Landscaping

Read More

SKU: 01580

Price: ₹50,400.00 inc. GST

Stock: onbackorder

Categories: Garden Lamp Posts, Garden Sculptures, Hindu Statues, Other God/Godess Statues, Statues & Sculptures

Tags: Garden Stone Lamp Posts, Outdoor Stone Lamp Posts, Stone Lamp Posts for Export, Stone Lamp Posts for Home, Stone Lamp Posts for Hotel, Stone Lamp Posts for Landscape Design, Stone Lamp Posts

Manufacturer, Stone Lamp Shades, Stone Lamps for Home Decor, Stone Lawn Lamp Posts, Stone Parking Lamp Posts, Street Stone Lamp Posts

Product Description



Teakwood Stone Garden Outdoor Lamp Post

Read More

SKU: 01579

Price: ₹49,280.00 inc. GST

Stock: onbackorder

Categories: Garden Lamp Posts, Garden Sculptures, Hindu Statues, Other God/Godess Statues, Statues &

Sculptures

Tags: Garden Stone Lamp Posts, Outdoor Stone Lamp Posts, Stone Lamp Posts for Export, Stone Lamp Posts for Home, Stone Lamp Posts for Hotel, Stone Lamp Posts for Landscape Design, Stone Lamp Posts

Manufacturer, Stone Lamp Shades, Stone Lamps for Home Decor, Stone Lawn Lamp Posts, Stone Parking Lamp Posts, Street Stone Lamp Posts

Product Description

An eco-friendly hand-crafted & hand-finished classic sleek homey garden outdoor lamp post allows the light to dance through its cutout windows. Material: Teakwood stone Statue Dimension(HWL): $54 \times 12 \times 12$ inch Height: 4.5 ft Discourse:

- A beautiful teak wood stone lamppost sculpture is described here.
- A sleek curated piece of art, standing over a plinth. The pedestal has a light fixture house atop it.
- The light fixture house is where you can insert your light bulb, with a design carved around it where the light can disperse easily.

Illumination ideas for garden landscaping:

- Incorporate lamps along the pathway and walkway of the garden, park, or lawn.
- Rock gardens with sidewalk edges, also look amazing beside the lampposts.
- Flowery plants and bold flowers complement the base of the lamp and make it the center of attraction.
- Incorporate it along the driveway to make the path illuminated.

- For a unique look, don't hesitate to plant the lamppost on the lounge, patio, or deck.
- Two lampposts by the entryway on each side of your home, park, or restaurant will distribute light nearby in a gentle way.
- If your garden has a pond, pool, or fountain then add a lamp on the pathway, or walkway beside it, which reflects on the water and will create a magical view after sundown.
- The pergola and the gazebo are fantastic ways to elevate the decor with the lamp.
- Using sleek concrete garden edging surrounded by attractive garden flowers beneath the lamp will heighten the sense of laidback.
- Beautiful flower beds and borders with few trees make a straight line with a lamp that relaxes you after a hard day.
- Give a wonderful look by incorporating beside a figurine, to highlight the sculpt amazingly.

Dusting guide:

- Every art structure needs some care and maintenance to keep the charm and longevity.
- Don't need to get stressed out, it will not require much time and effort. With a few steps of dusting, & you are done.
- So before the dusting, turn off the circuit breaker, for safety precautions.
- Now separate each part of the lamppost, and take out the bulb by using a rag or glove.
- Take a dusting brush or feather brush to dust away from the spider wave, dust, and bug debris. Also, wipe down the light bulb as dust must be collected over its surface.
- Once all the parts are cleaned, put them back into the previous form, and enjoy the illumination.



Yellow Teakwood Stone Small Garden Lamp Post

Read More

SKU: 01578

Price: ₹14,560.00 inc. GST

Stock: onbackorder

Categories: Garden Lamp Posts, Garden Sculptures, Hindu Statues, Other God/Godess Statues, Statues &

Sculptures

Tags: Garden Stone Lamp Posts, Outdoor Stone Lamp Posts, Stone Lamp Posts for Export, Stone Lamp Posts for Home, Stone Lamp Posts for Hotel, Stone Lamp Posts for Landscape Design, Stone Lamp Posts

Manufacturer, Stone Lamp Shades, Stone Lamps for Home Decor, Stone Lawn Lamp Posts, Stone Parking Lamp Posts, Street Stone Lamp Posts

Product Description

This yellow teakwood stone small garden lamp post showcases an unconventional take on lighting concept. It is highly adaptable to a wide range of lighting needs. Material: Teakwood stone statue Dimension(HWL): $18 \times 9 \times 9$ inch Height: 1.5 ft Feature of the decorative stone:

- A tier-based lamp post is described here, that is made from Sandstone which looks alike teakwood.
- Spacious hollows are carved so the light can disperse widely.
- This carving shows how a simple stone can turn into a magnificent one when went into a proficient hand.

Transform your outdoor space with our expert tips:

- The 1.5 ft lamp can highlight a deck with stairs, porch, or patio ensuring one will not trip over in dark.
- Give your guest a warm welcome by incorporating the lamp in the entrance of your home.

- Besides Garden gnomes, the small flower beds light up a strong presence in your park, garden, or landscaping.
- Make a series on the edge of driveways that will look brilliant after sundown.
- Incorporate it in your pathway home, not only improve curb appeal but also make walking along the path safer.
- Add real drama to your outdoor water features like a swimming pool, fountain, or pond, illuminating walkways lead to the water feature add some near the water so the reflection can be seen through the water.
- Go one step ahead and mounted the lamp post on top of a wall.

Follow our little and easy advice to clean up your decorative stone:

- Lighting is one of the important features of outdoor illumination and also adds a wow factor to your exterior decor.
- Cobwebs and loose dust often accumulates, which diminishes their sparkle, which needs cleaning. Make this chore easier with our easy tips and suggestion.
- Before starting cleaning makes sure the electricity is turned off. Take the bulb out of the fitting using protective gloves, and let it cool down.
- The lamp post is detachable so that each piece can be cleaned in properly. Now using of lint-free cloth wipe the light bulb. Use a dust broom to buff the cobwebs, and dust each one properly.
- Once you are done with dusting, reassemble the lamp post, and enjoy the illumination.
- Twice a year or as per requirement clean the lamp post with water by rinsing and detaching all the grime and moss with a coco bru.



Pink Red Stone Lamp Post for Garden - 1 Piece

Read More

SKU: 01577

Price: ₹61,600.00 inc. GST

Stock: onbackorder

Categories: Garden Lamp Posts, Garden Sculptures, Hindu Statues, Other God/Godess Statues, Statues &

Sculptures

Tags: Garden Stone Lamp Posts, Outdoor Stone Lamp Posts, Stone Lamp Posts for Export, Stone Lamp Posts for Home, Stone Lamp Posts for Hotel, Stone Lamp Posts for Landscape Design, Stone Lamp Posts

Manufacturer, Stone Lamp Shades, Stone Lamps for Home Decor, Stone Lawn Lamp Posts, Stone Parking Lamp Posts, Street Stone Lamp Posts

Product Description



Odisha Sand Stone Stree

Read More

SKU: 01583

Price: ₹19,040.00 16,800.00Current p

Stock: outofstock

Hindu Statues, Othe

Sculptures

Tags: Garden Ston Posts, Stone Lamp for Home, Stone La Posts for Landscape Design, Stone Lamp Posts

Manufacturer, Stone Lamp Shades, Stone Lamps for

Home Decor, Stone Lawn Lamp Posts, Stone Parking

Lamp Posts, Street Stone Lamp Posts

Product Description





Sandstone Garden Outdoor Lamp Post

Read More

SKU: 01581

Price: ₹22,400.00 Original price was: ₹22,400.00. $\underline{$ ₹ 19,600.00Current price is: ₹19,600.00. inc. GST

Stock: outofstock

Categories: Garden Lamp Posts, Garden Sculptures, Hindu Statues, Other God/Godess Statues, Statues & Sculptures

Tags: Garden Stone Lamp Posts, Outdoor Stone Lamp Posts, Stone Lamp Posts for Export, Stone Lamp Posts for Home, Stone Lamp Posts for Hotel, Stone Lamp Posts for Landscape Design, Stone Lamp Posts

Manufacturer, Stone Lamp Shades, Stone Lamps for Home Decor, Stone Lawn Lamp Posts, Stone Parking Lamp Posts, Street Stone Lamp Posts

Product Description

Inject some ambiance and bring the wow factor to your exterior space, with this "garden outdoor lamppost" a piece that is truly yours. Material: Sandstone / Red stone Dimension(HWL): $42 \times 10 \times 10$ inch Height: 3.5 ft Description of the sculpture that lightens your park:

- A sculpted lamp post from Sandstone, with a classic touch.
- Standing over a pedestal, detachable on the upper part to fix lighting a temple style sikhara atop is carved.

• The craftsmanship is not limited only to figurine making, it leads the way to modern and classic architecture.

Illumination ideas for garden landscaping:

- Incorporate the landscape lighting along the driveway edge to provide illumination to both completing with blocks & crushed concrete.
- Make your pathway edging with vibrant flowers, to where the lamppost can line up alongside the edges creating a soothing vibe.
- Install it nearby the hedges of the park and garden which not only gives lightening to the walker but also elevates the curated looks of the landscape.
- Add perennial shrubs, ground cover plants, and a coneflower purple closet to the lamp post so that it would look amazing.
- You can make a flower bed around the lamppost. Pick some ornamental grasses to embellish, or pea gravel around it will give your lamppost a remarkable view.
- Install a bench near the post, for people to sit through and enjoy the twilight.
- How astonishing will it look if installed beside the water feature or swimming pool, where the reflection of the light will create an illusion of moonlight.
- If your pool has a waterfall then it deserves lighting, which makes it a festive atmosphere.

Step by step instructions for cleaning garden landscaping statue:

- Exterior sculpture due to corrosive atmospheric conditions collected algae, grime, dust, birds nesting, spider wave, etc which requires regular care & maintenance.
- So for cleaning the first step is to turn off the circuit breaker of the lamppost. Now put up a protective hand glove or with a rag removed the light bulb.
- Now use a dusting brush or paintbrush and brush away all the spider webs and debris.
- Using wet a soft cloth or sponge and rinse the nonremovable parts, its plinth atop layers. You can temporarily cover the electrical socket with polythene or masking tape.
- Wipe off the light bulb with a dry cloth, and wait until the fixture is completely dry.
- Now reinsert the bulb and reassemble the fixture and turn the circuit breaker turn on.
- Clean it from time to time for better longevity and a charming appearance twice a year.